

## **SURCHARGE:**

Effective for orders placed on and after **July 15th, 2021**, we will be adding a **2% surcharge** to the order total, which will be reflected as a line item on your acknowledgment and invoice. The surcharge will end with the fall price increase and will not be applied to any future orders that receive the October 4th increase outlined below.

## **PRICE INCREASE:**

Effective **October 4th, 2021**, we will implement a **5.5% price increase** for all JSI products. Updated pricing will be available on e-tools following the release of the September DVD from 2020 Technologies and on the JSI website on October 4th.

## QUICKSHIP TEMPORARILY SUSPENDED:



Effective immediately we are **temporarily suspending our Quickship Program** in order to deliver on our promise of on time shipments. We apologize for the inconvenience and appreciate your understanding.

# ACCESSORIES

# Accessories, Power and Data









# Accessories - Overview

## **Power Accessories** Pages 521-524







Power and Data Tilt Out



Power and Data Pop Up



15" Power and Data Unit



**Dual Sided Power** and Data Unit



Single Sided Power and Data Unit

## **Telecom Jacks** Pages 528-531





















**HDMI Connector** 

Mini Stereo Jack

Network Jack

**Voice Coupler** 

Data Jack

**Dual Powered Charging USB** 

3.0 USB Connector

## **Wire Management Accessories**

Page 525







Wire Management Channel



Wire Management Trough



Wire Management Channel



**Cable Management** 



**Velcro Straps** 

## **Task Lights** Pages 532-533









24"w Task Light



31"w LED Starter Task Light



31"w LED Linking Adder Task Light



17"w LED Starter Task Light



17"w LED Linking Adder Task Light



Motion Sensor for Task Lights

## **Keyboard Accessories**

Pages 534



Articulating **Keyboard Tray** 



Articulating **Keyboard Tray** 



Articulating **Keyboard Tray** 



Articulating **Keyboard Tray** 



**Keyboard Tray** Mouse Pad

## **Monitor Support Arm**

Page 535





#### For Use with Desk Bookcases

Description	D	W	Н	CTN WT	CU FT	Model	List Price
Power and Data Tilt Out	3	7		3		EC3	\$352





(standard location)

· spring assist tilt up access

- · two power receptacles 120 volt, 15amp and two openings for voice/data jacks
- · data adapter kit provided to accept jacks from most port manufacturers (see page 530)
- · accepts up to two Type 3 Telecom Jacks (see page 531)
- · 72" power cord with molded plug
- · drop in field installation required
- · cut out provided in center of back panel of storage cabinet below tackboard
- · UL listed component
- · Black or Silver finish

#### For Use with Desk and Conference Tables

Description	D	W	Н	WT	CU FT	Model	List Price
Mini Power and Data Tilt Up	4 1/4	5 <sup>1</sup> / <sub>2</sub>		6	1	EC10	\$405



- · fluid one touch tilt up access
- · one power receptacle 120 volt; 15 amp and one opening for voice/data port
- · data adapter kit provided to accept jacks from most port manufacturers (see page 527)
- · accepts one Type 3 Telecom Jack (see page 531)
- · 72" power cord with molded plug
- · drop in field installation required
- · cut out provided in top at specified location (see page 526)
- · UL listed component
- · Black or Silver finish

Mini Power Tilt Up	$4^{1/4}$ $5^{1/2}$	6 1	EC11	\$422



- · fluid one touch tilt up access
- · two power receptacles 120 volt; 15 amp
- · 72" power cord with molded plug
- · drop in field installation required
- · cut out provided in top at specified location (see page 526)
- · UL listed component
- · Black or Silver finish

Mini Power and USB Tilt Un	$4^{1/4}$ $5^{1/2}$	6 1	FC12	\$526



- · fluid one touch tilt up access
- · two power receptacles 120 volt; 15 amp dual powered USB
- · 72" power cord with molded plug
- · drop in field installation required
- · cut out provided in top at specified location (see page 526)
- · UL listed component
- · Black or Silver finish

#### To Order, Specify:

- 1 Model number
- 2 Finish

#### For Use with Desk Bookcases

Description	D	W	Н	CTN WT	CU FT	1 Model	List Price
Quad Power and Data Pop Up	11 %	11%		27	3	EC1	\$2,663



ACCESSORIES

- · used on square top configuration
- spring loaded touch release pop up
- · two power receptacles 120 volt; 15 amp on each side
- · accepts up to four (4) Type 1 Telecom Plates; additional plate configurations sold separately, see pages 524-525
- · unit ships standard with four (4) TCP101, two (2) TCP 110 Telecom Plates and two (2) data adapter kits
- · 72" power cord with molded plug
- · field installation required
- · cut out provided in top at specified location (see page 526)
- · must be located above 24" or larger round or square base
- · black metal top, trim and housing standard
- · brushed stainless steel top and trim available, specify and add \$640 list upcharge
- · CSA certified component

Power and Data Pop Up

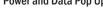
5

12

2

EC2

\$1,501



· used on square or round top configuration

· spring loaded - touch release pop up

5

- · two power receptacles 120 volt; 15 amp on both sides
- · accepts up to two (2) Type 1 Telecom Plates; additional plate configurations sold separately, see page 524-525
- · unit ships standard with two (2) TCP101, one (1) TCP 110 Telecom Plate and one (1) data adapter kit

6

- · 72" power cord with molded plug
- · field installation required
- · cut out provided in top at specified location (see page 526)
- · must be located above 18" or larger round or square base
- · black metal top, trim and housing standard
- · brushed stainless steel top and trim available, specify and add \$512 list upcharge
- · CSA certified component

Power and Data Tilt Out

30 9 7

EC4

\$4,181



## closed

- · 30" power and data unit
- · retractable doors
- · standard in silver pearl powder coat
- · brush aluminum doors available; specify and add \$1,753 list
- · door design allows cords/cables to exit while doors are in closed position
- · seven power receptacles
- · one dual powered USB
- · accepts up to six (6) Type 1 Telecom Plates; additional plate configurations sold separately, see see pages 528-529
- · unit ships standard with six (6) TCP101, three (3) TCP110 Telecom Plates and three (3) data adapter kits
- · power inserts are UL or ETL listed
- · two 108" power cords with molded plugs
- · cannot be positioned over table support base





Description	D	W	Н	CTN WT	CU FT	Model	List Price
15" Power and Data Unit	15	9		4	2	EC5	\$2,673
closed	<ul> <li>brush alu</li> <li>door desi</li> <li>three pow</li> <li>one dual</li> <li>accepts u separatel</li> <li>unit ships data adal</li> <li>power ins</li> </ul>	in silver pe minum doc gn allows of er receptace powered Use p to three sy, see page s standard of oter kits erts are UL	cles SB (3) Type 1 Te s 528-529	; specify ar to exit whi elecom Plat 3) TCP101,	le doors an	77 list re in closed position nal plate configurations sold P110 Telecom Plates and two (2)	

**Dual Sided Power and Data Unit** 

11½

143/4

7

2

EC6

\$1,865





open

- · door design allows cords/cables to exit while doors are in closed position
- · eight power receptacles, four per side
- accepts up to eight (8) Type 1 Telecom Plates; additional plate configurations sold separately, see pages 528-529
- unit ships standard with four (4) TCP101, four (4) TCP110 Telecom Plates and two (2) data adapter kits
- · lids lift to open and contain an access slot to allow cords to exit while in use
- · available in silver pearl and black texture powder coat
- · units are UL listed and CSA certified
- · 108" power cord with molded plug

Single Sided Power and Data Unit

5%

9

4

1

EC7

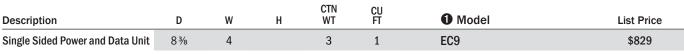
\$710



- · two power receptacles
- · accepts one (1) Type 1 Telecom Plates; additional plate configurations sold separately, see pages 528-529
- · unit ships standard with one (1) TCP101, one (1) TCP110 Telecom Plate and one (1) data adapter kit
- · additionally accepts up to (4) Type 2 Telecom Jacks
- · lid lifts to open and contain an access slot to allow cords to exit while in use
- · available in silver pearl or black textured powder coat finish
- · units are UL listed and CSA certified
- · 108" power cord with molded plug
- · one under surface power receptacle

To Order, Specify:







- · two power receptacles 120 volt, 15 amp and two openings for voice/data jacks
- · data adapter kit provided to accept jacks from most port manufacturers (see page 526)
- · accepts up to two Type 3 Telecom Jacks (see page 531)
- · push to open pop up door
- · clear anodized aluminum
- · 72" power cord with molded plug
- · UL listed

<b>Dual Power and</b>	Data Tilt Up
-----------------------	--------------





- · fluid one touch tilt up access
- · back to back tilt sections
- four power receptacles (2 per side) 120 volt; 15 amp with four openings for voice/data jacks (2 per side)
- · data adapter kit provided to accept jacks from most port manufacturers
- · accepts up to four Type 3 Telecom Jacks (see page 531)
- · two 72" power cord with molded plug
- · drop in field installation required
- · cut out provided in top at specified location (see page 526)
- · UL listed component
- · available in Silver (S)

**Edge Mount Electrical** 

3 10

16

1

EC15

\$476

\$1,071



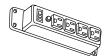
- · three power receptacles 120 volt; 15 amp with two voice/data ports
- · data adapter kit provided to accept jacks from most port manufacturers
- $\cdot\,$  accepts up to two Type 3 Telecom Jacks (see page 531)
- · 72" power cord with molded plug exits back of unit
- · UL listed component
- · clear anodized aluminum

Power Strip

11/2 11/8 8

GP9ACP1-0212

\$76



- · includes switch
- $\cdot$  power surge with 10' cord
- · four electrical outlets

Wire Management Trays



7 1/2	45	GP9WMT1-0845	\$221
7 1/2	35	GP9WMT1-0835	\$187
7 1/2	25	GP9WMT1-0825	\$151

- · silver powder-coated finish
- · four hanging brackets (CI2C00)



# Wire Management Accessories

Description	D	W	Н	CTN WT	CU FT	• Model	List Price
Vertical Wire Manager		illed to both n be adjuste ager is 1 <sup>1</sup> / base is 4" o	om of work: ed by remov 2" diameter	surface with ving individu	ı screws prov ual discs as ı		\$107
Wire Management Channel	1/2	36	1	4		36WC	\$64
NOW!	1/2	24	1	3		24WC	\$57



1/2	36	1	4	36WC	\$64
1/2	24	1	3	24WC	\$57
1/2	12	1	2	12WC	\$50

- · available in 12", 24" and 36" increments
- · field installed with adhesive tape provided
- · black

Wire Management Trough	2 1/2	36	2 1/2	3	36WCT	\$126
NOW!	2 1/2	24	2 1/2	3	24WCT	\$113
	2 1/2	12	2 1/2	2	12WCT	\$126
	. available i	n 10" 01	land 26" inc	romonto		

- · available in 12", 24" and 36" increments
- $\cdot$  field installed with screws provided
- · black

Wire Management Troug	Wire	Mana	gement	Trough
-----------------------	------	------	--------	--------



1 <sup>1</sup> /8	36	2 3/8	1	36WJC	\$53
1 <sup>1</sup> /8	24	2 3/8	1	24WJC	\$37
1 1/8	12	2 3/8	1	12WJC	\$19

0304CMC

- · available in 12", 24" and 36" increments
- · field installed with adhesive tape provided

1 <sup>5</sup>/8

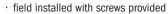
- · mounts to edge of surface top
- · black

 $2^{5/8}$ 

## **Cable Management Clip**







 $3^{3}/_{4}$ 

- · mounts under surface
- · black

Wire Management Velcro Straps	1 3/4	3 <sup>1</sup> / <sub>2</sub>	1/8	1	04WVS	\$45

1

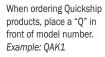




- · set of four
- · field installed with adhesive tape provided
- · mounts under surace or on vertical panels
- · black


## To Order, Specify:







\$43

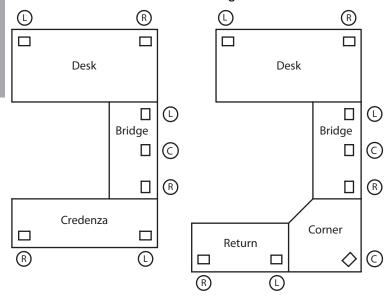




	Description		1 Model		L	CTN WT	CU FT	List Price
sura*	Three Prong Power Infeed-Flex Metallic Conduit		EC4T-48APE		48	2	1	\$206
	<ul> <li>single circuit infeed</li> <li>two foot rubber cord transitions to metal conduit</li> </ul>		EC4T-60APE		60	3	1	\$213
	· two loot rubber cord transitions to metal conduit		EC4T-72APE		72	3	1	\$250
			EC4T-84APE		84	3	1	\$295
7			EC4T-96APE		96	3	1	\$298
			EC4T-108APE		108	4	1	\$306
			EC4T-120APE		120	4	1	\$313
	Hardwire Power Infeed-Flex Metallic Conduit		EC4T-72HPE		72	3	1	\$146
	· single or double circuit infeed		EC4T-84HPE		84	3	1	\$154
	<ul> <li>4 wire 2 circuit system</li> <li>13 duplexes available per each circuit</li> </ul>		EC4T-96HPE		96	3	1	\$163
	10 dapionos arandoro por odon onodic		EC4T-108HPE		108	4	1	\$173
			EC4T-120HPE	Ξ	120	4	1	\$179
			EC4T-132HPE	Ξ	132	4	1	\$184
			EC4T-144HPE		144	4	1	<b>\$</b> 193
	Conduit Clamp · includes screw		SSCCLMP			1	1	\$9
	Duplex Receptacle Kit Circuit 1  · used in single circuit and multi-circuit applications · vertical and horizontal mounting brackets included		EC4T-DUP1K			1	1	\$106
	Duplex Receptacle Kit Circuit 2  · used in multi-circuit applications  · vertical and horizontal mounting brackets included	EC4T-DUP2K				1	1	\$106
	Receptacle to Receptacle Connector		EC4T-R2R			1	1	\$63
- Company of the Comp	H Block Connector Kit  · accepts one power infeed and connects up to three jumpers  · mounting bracket included	3	EC4T-4HC0	ON		1	1	\$70
	Description	1 Model	D	W	н	CTN WT	CU FT	List Price
	Quick Disconnect  · hard wire connection (4 wire), mounts to wall  · accommodates single or multi-circuit  · connects directly to jumper in place of power infeed	SSQD	1	2 3/4	<b>4</b> 5/8	1	1	\$99



## Standard Power and Data Locations for Casegoods:

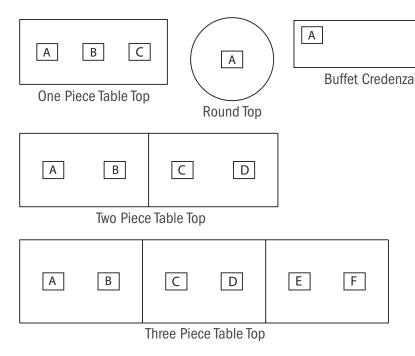


- Specify Location when ordering on desk, return, computer corner, bridge and credenza - please provide drawing.
- · Computer corner units power/data replaces grommet.
- Standard power and data unit locations are indicated from user side of desk, return, computer corner bridge or credenza.

NOTE: Verify fit of data jack in adapter before ordering large quantities as manufacturer designs may change without notice

В

#### Standard Power and Data Locations for Tables and Conference Units:



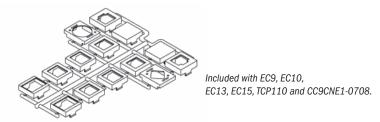
- Verify fit of jack in adapter before ordering large quantities as manufacturer designs may change without notice.
- · Installation of Power and Data units on a seam of multi piece tops should be avoided when possible.
- Specify location when ordering conference tops or buffet credenza.
- Standard power and data units are indicated from the side of conference tops and user side of buffet credenza.



## **Data Adapter Applications**

Data adapter kits ship with each power and data unit.

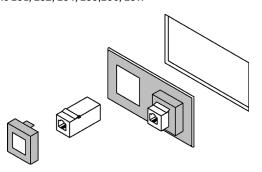
Adapter plates are marked on the back with letter designators to indicate the data jack manufacturer, series and style. Websites are listed below for quick reference to verify data jack series or style.



NOTE: Verify fit of data jack in adapter before ordering large quantities as manufacturer designs may change without notice.

Adapter	Manufacturer	Website
AA	Uniprise/Systimax/Avaya	www.uniprisesolutions.com
ВВ	Tyco SL and 100 Connect Series Modular Jacks	www.ampconnect.com
ВВ	Siemon Keystone Style	www.siemon.com
ВВ	Allen Tel Versa Tap Series	www.allentel.com
BB	Leviton Quick Port® Series	www.leviton.com
ВВ	Nordx Keystone Style	www.nordx.com
CC	Tyco SL Coupler Series	www.ampconnect.com
CC	Krone 6000 Series	www.adc.com
CC	Hubbell Xcelerator™ Keystone Series	www.hubbell.com
DD	Blank (no coupler/jack)	
EE	Ortronics TracJack Series	www.ortronics.com
FF	Panduit Mini-Com Series	www.panduit.com
GG	Microphone jack/3-pin XLR, solder type only	
НН	Video Monitor jack/DB-15, panel mount solder style	

The TCP110 Type 1 Data plate comes with the adapter kit to allow installation of data jacks listed above. The TCP110 can be installed in the EC1, EC2, EC4, EC5, EC6, EC7.

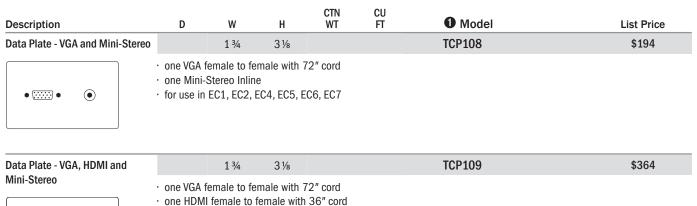


Description	D	W	Н	CTN WT	CU FT	1 Model	List Price
Data Plate - Blank Cap		1 3/4	31/8			TCP101	\$12
	· for use in	i EC1, EC2, E		C6, EC7			
Data Plate - Three Cord Bushings		1 3/4	3 1/8			TCP102	\$49
	· for use in	i EC1, EC2, E	EC4, EC5, E	C6, EC7			
Data Plate - Two Jacks		1 3/4	31/8			TCP103	\$121
		. Cat3 Jack 5 Cat6 Jack 1 EC1, EC2, E		C6, EC7			
Data Plate - One Jack		1 3/4	3 1/8			TCP104	\$85
		5 Cat6 jack 1 EC1, EC2, E	EC4, EC5, E	C6, EC7			
Data Plate - Two Jacks		1 3/4	31/8			TCP105	\$162
		5 Cat6 jacks i EC1, EC2, E		C6, EC7			
Data Plate - Three Jacks		1 3/4	31/8			TCP106	\$235
		45 Cat6 jack 1 EC1, EC2, E		C6, EC7			
Data Plate - HDMI		1 3/4	3 1/8			TCP107	\$187
		II female to 1 EC1, EC2, E					

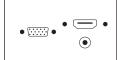
\$16



# Type 1 Telecom Plates/Jacks



**TCP110** 



- · one Mini-Stereo Inline
- · for use in EC1, EC2, EC4, EC5, EC6, EC7

Data Plate - Two Open Data Ports



- 1 3/4 3 1/8
- $\cdot\,$  used with two Type 3 Telecom Jacks; see page 531
- · for use in EC1, EC2, EC4, EC5, EC6, EC7

Data Plate - USB 3.0 1 3/4 3 1/8 **TCP111** \$216

- · one USB 3.0 Type A/A with 36" patch cord with male end
- · for use in EC1, EC2, EC4, EC5, EC6, EC7
- · data transfer port
- · can become powered USB charging port with addition of TCP111-POW power supply

USB Charging - Power Supply TCP111-POW \$132



- · USB power supply
- · for use with TCP111
- · converts TCP111 into USB charging port
- · power source under table or from building required to power unit

To Order, Specify:

Description	D	W	Н	CTN WT	CU FT	1 Model	List Price
Phone Jack						TCP201	\$90
^							



· RJ-11 phone jack · for use in EC7

Data Jack TCP202 \$90



- · CAT6-RJ45 data jack
- · for use in EC7



Description	D	W	Н	CTN WT	CU FT	1 Model	List Price
HDMI Connector female female	· HDMI cou · 18" cord · female to · for use in · uses data	female con EC9, EC10,	EC13, EC1			TCP301	\$98
Mini Stereo Jack	· 3.5 mm N · 10 foot co · female to · for use in · installs di	ord male conne EC9, EC10,	ection EC13, EC1		ta adapter kit	TCP302	\$27
Network Jack	· Cat5e RJ- · Pre-termin · 9 foot cor · 8-Pin · for use in · uses data	nated d EC9, EC10,	EC13, EC			TCP303	\$88
Voice Coupler	· AMP Cate · 6-Pin · connects · for use in · uses data	to standard EC9, EC10,	phone cor EC13, EC1	15		TCP304	\$88
Data Jack - VGA 15 Pin male female	· 15 pin co	nnections electronic de	evice to rer		on connection	TCP305	\$121
Dual Powered USB Charging	charging recommendation charging recommendation charge charges and charge charges are charged as a charging recommendation cha	mobile elect (2 amp) cha hite option EC9, EC10,	ronics arging pow EC13, EC1	er per USB p	d devices or port ta adapter kit	TCP306	\$162
Data Jack - USB 3.0 female	<ul><li>for use in</li><li>data trans</li></ul>	EC9, EC10, sfer port - no sfer speed u	EC13, EC1 USB chain p to 5gbs/	rging capabi 'sec		TCP307	\$88

Description	D	W	Н	CTN WT	CU FT	1 Model	List Price
48" w Task Light	41/2	48	1 ½	6	1	48T5L	\$425
WOW	***				_		





- · use with overhead cabinets 60" wide and larger
- · uses slim energy-efficient T5 3500k lamp (included)
- · two position on off switch
- · prismatic lens with electronic ballast
- · ETL listed component
- · factory installation optional (no additional charge); please specify unit where light is to be installed

24" w Task Light



24

1 ½

24T5L

\$295





- · use with overhead cabinets 30" wide and larger
- · uses slim energy-efficient T5 3500k lamp (included)
- · two position on off switch
- · prismatic lens with electronic ballast
- · ETL listed component
- · factory installation optional (no additional charge); please specify unit where light is to be installed

31" w LED Starter Task Light



31

1/2

4

1

1

TL31LED-S

TL31LED-A

\$675

\$595





- · use with overhead cabinets 42" wide and larger
- · slim energy-efficient stand alone or starter LED lamp
- · soft touch switching with instant on to fade way off
- · infinite dimming with last state memory (dimming range 100% to 15%)
- · automatic time off after 10 hours
- · includes power supply
- · ETL listed component
- · GSA compliant

2

· factory installation optional (no additional charge); please specify unit where light is to be installed

31"w LED Linking Adder Task Light





· use with overhead cabinets 42" wide and larger

1/2

- · slim energy-efficient LED lamp for linking to a starter task light
- · string may contain 1 starter with up to five adders
- $\cdot$  soft touch switching with instant on to fade way off
- · infinite dimming with last state memory (dimming range 100% to 15%)

4

· automatic time off after 10 hours

31

- · ETL listed component
- · GSA compliant
- · factory installation optional (no additional charge); please specify unit where light is to be installed

\$376

\$369



Description	D	W	Н	CTN WT	CU FT	1 Model	List Price
17" w LED Starter Task Light	2	17	1/2	2	1	TL17LED-S	\$549
TOWN TOWN	<ul><li>automatio</li><li>includes p</li><li>ETL listed</li><li>GSA comp</li><li>factory ins</li></ul>	gy-efficient I switching I I s	stand alone with instant last state r iter 10 hour ly t	e or starter on to fade nemory (di s	LED lamp way off mming range	se specify unit	

17" w LED Linking Adder Task Light





· use with overhead cabinets 30" wide and larger

1/2

- · slim energy-efficient LED lamp for linking to a starter task light
- $\cdot$  string may contain 1 starter with up to five adders
- $\cdot$  soft touch switching with instant on to fade way off
- · infinite dimming with last state memory (dimming range 100% to 15%)

2

1

TL17LED-A

· automatic time off after 10 hours

17

- · ETL listed component
- · GSA compliant

2

· factory installation optional (no additional charge); please specify unit where light is to be installed

Motion Sensor for Task Lights 1/2 TL03-0CPS





- · occupancy sensor for LED task lights
- · integrates with TL31LED or TL17LED
- · shuts off after 30 minutes of inactivity
- · connects to end of light fixture (adds 3" to length of fixture)
- · one sensor controls starter and connected adders

To Order, Specify:





Description	D	w	Н	CTN WT	CU FT	1 Model	List Price
Articulating Keyboard Tray	13	24	7	14	2	AK2	\$511
NOW!	· mouse tra · 16″ glide	track handed adj nge +10 de els side-to-s s 19.4" wid des palm re	ustment; vo gree to -20 ide e x 9.4" de st	ertical range degree ep		of 5.1" below glide track	
Articulating Keyboard Tray	13	24	7	12	2	AK3	 \$565







- · articulating keyboard tray black color
- · mouse tray included
- · 17" glide track
- · easy one-handed adjustment; vertical range of motion of 8.9"; (6.5" below the glide track and an additional 2.38" above)
- · tray tilt range +10 degree to -20 degree
- · unit swivels side-to-side
- · tray size is 19.4" wide x 9.4" deep
- · tray includes palm rest
- · tray is made with recyclable high density polyethylene

#### **Articulating Keyboard Tray**



23

11

AK5

\$528



- · trackless articulating keyboard tray black color
- · mouse tray included
- · use when depth under work surface for mounting is limited; minimum of 9.38" depth recommended
- · easy one-handed adjustment; vertical range of motion of 5.73
- · tray tilt range +10 degree to -15 degree
- · unit swivels side-to-side
- · tray size is 19.4" wide x 9.4" deep
- · tray includes palm rest
- · tray is made with recyclable high density polyethylene

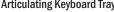
#### **Articulating Keyboard Tray**



23

AK4

\$606





- · trackless articulating keyboard tray black color
- · mouse tray included
- · use when depth under work surface for mounting is limited; minimum of 9.38" depth recommended
- · easy one-handed adjustment; vertical range of motion of 5.73
- · tray tilt range +10 degree to -15 degree
- · unit swivels side-to-side
- · tray size is 19.4" wide x 9.4" deep

8

- · tray includes palm rest
- · tray is made with recyclable high density polyethylene

8

1/4

MT4

\$176

**Keyboard Tray Mouse Pad** 

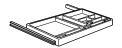




- · adjusts for user comfort
- · 8" x 8"
- · for left or right hand operation
- · compatible with AK4 Keyboard Drawer only



Description	D	W	Н	CTN WT	CU FT	Model	List Price
Center Drawer	16	22	1 1/2	8	3	1622CD	\$305



· non-locking

Monitor Support Arm 12 6 17 9 AMA3B \$532



- · 360 degree swivel
- · adjusts height, tilt and distance of monitor screen to user
- · integrated cable management
- · grommet and edge clamp mount included
- · black finish
- · monitor not included
- will fit monitors made to the VESA standard of 75 mm or 100 mm hole spacing in a square configuration

# Conference

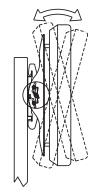
## Flat Screen Mount - Universal Bracket (standard with TV, DTV and FSTV model)

Peerless® ST650 universal tilting flat screen mount is supplied with the FSTV Flat Screen Mounting Frame.

- · For use with 32"-50" screens
- · Maximum weight 175 lbs. (79kg)
- $\cdot$  Tilt 15° forward and -5° backward angles
- · Mounting pattern allows up to 6" of vertical adjustment

NOTE: To verify TV interface to universal bracket

- 1. Access website www.peerlessmounts.com
- 2. Locate "Mount Finder™" on home page side navigation bar
- 3. Enter make and/or model of your flat screen
- 4. Verify model: ST650 is listed as available model



## To Order, Specify:

